# WHAT, WHO, and HOW of YOUR SCHOOL COUNSELING PROGRAM

#### Scenario 1.1: Why Are Counselors in Schools?

Some parents were meeting, and one asked, "Why do we need counselors in schools?" Another followed with, "What is a counselor's primary purpose in providing services in the school?" These were not new questions. Educators, counselors, parents, policymakers, and others had asked similar questions countless times before. If you were listening to this conversation, how would you, as a school counselor, respond? Why are you working in a school, and what is your purpose?

ne possible response to Scenario 1.1 is that you work in a school to help people become "more able" in their respective roles. As a school counselor, you help students become more able learners; assist parents in their nurturing roles; support teachers in providing beneficial instruction for all students; and, with administrators, help lead schools in becoming a more effective part of the community. In sum, everything you do as a school counselor—every program you plan and every service you deliver—aims at helping students, parents, teachers, and schools in the process of human development and learning.

If you agree with this conclusion—that you are in a school to help people become more able—you might also agree that to accomplish this goal, you too need to become more able in your professional knowledge and skills. To become more able as a professional counselor, you want to move beyond survival toward a confident stance that permits you to become identifiable, capable, available, and accountable—four characteristics of a successful school counselor. Being *identifiable* means knowing who you are and what you do in schools as a professional counselor. It also means letting others know about this identity. Being *capable* means practicing at a high level of skill while recognizing the limits of your competencies and professional role in schools. When you are *available*, you are accessible to the students, parents, and teachers you serve. *Accountability* brings together the first three abilities when you assess how you spend your time and measure the effectiveness of the programs you plan and the services you provide. Throughout this *Survival Guide* you will learn ways to accomplish these goals in becoming a successful school counselor. To begin, Chapter One explores the role and identity of counselors in schools.

#### Scenario 1.2: Role Identity

You are an elementary or middle school counselor. A new principal has arrived at the school to start the year, and you have asked to schedule a conference to talk about the counseling program. At the start of your meeting with the new principal, she begins, "I had a good guidance counselor at my previous school, but was never quite sure how he spent most of his time. He was good at helping out in the main office when we were short on staff, and he was quite sociable with the faculty. It was my first position as a principal, however, and I was uncertain how to direct his time and duties. My goal at this school is to take more of a leadership role in all special services, including guidance." How would you begin responding to the principal's statements? What key points would you make about the school counseling program, your leadership role, an advisory committee, program evaluation, and consultation with the principal?

Scenario 1.2 depicts a situation that many school counselors experience during their careers—explaining their roles in their schools and in their comprehensive counseling programs. This chapter will help you both answer the questions in the above scenario and establish your leadership role and identity as a school counselor.

Since its birth during the Industrial Revolution at the turn of the twentieth century, the school counseling profession has searched for an identity and role among the helping professions. Today such questions as Why are counselors in schools? and What are they supposed to do? are as prominent as they were over one hundred years ago. As a member of this profession, you now face the same questions: Why are you here? What are you supposed to do?

As an elementary or middle school counselor, you belong to an expanding profession that includes many areas of professional helping and service. The counseling profession of

the twenty-first century has become an important member of mental health services, and school counselors are essential partners in this effort (Falls & Muro, 2009; Schmidt, 2008). Today's professional counselors work in settings that include mental health centers, family agencies, prisons, hospitals, funeral homes, crisis centers, employment agencies, colleges, and schools, to name a few.

In preparing to become a school counselor, you studied many areas of knowledge, including human development, psychology, career information and development, tests and measurement, and social and cultural foundations. In addition, you acquired skills in specific helping processes, such as individual and group counseling, consulting, and facilitative teaching. These skills and knowledge provide a framework within which you are able to establish and clarify your professional role and deliver specific services to students, parents, teachers, and others.

Unlike counseling programs in prisons, hospitals, and mental health centers that narrowly focus specific services for particular populations, your services span a broad program of activities to assist several populations. Your program includes preventive services, developmental activities, and remedial interventions for students, parents, teachers, administrators, and others. The challenge of offering such a wide range of responsive services to different populations renders you unique in your practice of elementary or middle school counseling. This notion of a *program of services* is a key element in school counseling, and your ability to define and describe your school's counseling program to students, parents, teachers, administrators, and community stakeholders is vital to your survival and ultimate success.

#### **DESCRIBING THE PROGRAM**

Although the range and diversity of the expectations placed on you illustrate the need for counselors in our schools, they can also threaten your effectiveness by pulling you in too many directions and spreading services across too broad an area. Among the most important steps you take each year, therefore, will be describing and defining the school's counseling program.

One element that influences how clearly you describe your program is the language you choose. Because school counseling is a relatively young profession, its practitioners sometimes struggle to articulate what it is and what it does. As a school counselor, you want to explain your program in language that is both consistent with your professional vision and understandable for students, parents, teachers, and others in the school community.

#### Choosing a Language

Over the profession's life span, such terms as *pupil personnel services*, *guidance program*, and *student services* have categorized and classified school counseling services. You, like many practitioners, probably identify yourself according to labels and language you learned in your graduate studies or encountered in your school system. What do you call yourself? How do you describe what you do? Why?



My preference is to call myself a *school counselor*, and the services I provide are part of a *school counseling program*. I belong to a *student services team*, which consists of other helping professionals, including the school nurse, school social worker, and school psychologist. For me, these terms accurately label the program of services I provide in schools. They are also consistent with the language of our profession, as used by the American School Counselor Association (ASCA) and its journal, *Professional School Counseling*. They are contemporary and more definitive than such older terms as *personnel services* and *guidance programs*, which are vague and often encompass conflicting roles and services for school counselors. For example, *personnel services* frequently imply and include record keeping, class scheduling, attendance monitoring, testing coordination, and other functions that detract from direct responsive services for students, parents, teachers, and others. Similarly, the term *guidance* is confusing and does not clearly indicate what counselors do in schools. Yet the word *guidance* has historical significance and remains prevalent in the school counseling profession.

Everything in schools relates in some way to the notion of "guiding students." Teachers guide students in daily instruction, as well as in their personal relationships with others—yet we do not call them "guidance teachers." Administrators guide students in regard to school policy, curriculum, discipline, and programs, but we do not refer to them as "guidance principals." Why then use the term "guidance counselor" instead of "school counselor"? Because guidance permeates every facet of the school, no single person or program has ownership of it.

In my view, a school counseling program encompasses a broad area of responsive services, including preventive services, developmental activities, and remedial assistance. The common ground for these three areas lies in counselors' prominent role in providing direct services to students, parents, teachers, and others. Some counselors believe that the term school counseling program is too restrictive because it limits services to remedial relationships. However, a more encompassing view is that counseling relationships are for everyone, not only for people who have problems, and they provide ways to help healthy, functioning people capitalize on their strengths and reach higher levels of achievement. In recent school counseling literature, this has been called "strengths-based counseling." For example, Galassi and Akos (2007) note that a strengths-based school counseling program allows counselors to design and deliver services that reach a larger percentage of students in their schools. It moves from a restricted emphasis on a few students' problems and deficits to a commitment to help all students identify their strengths and take positive steps to capitalize on those abilities. In this guide you will find suggestions for how to use counseling processes in preventive services, for developmental learning, and to remedy existing concerns.

Here are some helpful guidelines for selecting a language and vocabulary that describe accurately your role and function in the school:

1. *Understand the language*. The terms you choose—*counseling, guidance, personnel, strengths-based programs*, or whatever—should have meaning to you. You should be clear about the words you use to describe yourself professionally and be able to defend the language you choose.

- 2. Educate the audience. Once you choose the language of your program, teach it to the people you serve. Let students, parents, teachers, administrators, and others know what you mean by counseling, group guidance, consulting, and other terms. A language is useful only if the people with whom you communicate understand it, accept it, and use it.
- 3. *Use consistent language.* It is confusing to students and others when you use terms inconsistently. Consistency may be difficult at first, particularly if you have decided to change to new terms. Stick with it, and correct yourself when you confuse the language. Your audience will be as consistent as you are.

If you replaced another counselor who once served the school, the decision about language requires careful consideration. For example, if the previous counselor used terminology different from yours, you may need to adjust your thinking for a while. This is particularly true if your predecessor was at the school for many years and is well thought of by students and faculty. You may feel strongly about the terms you want to use to describe who you are and what you do, and these beliefs may be a healthy sign of your professionalism. Nevertheless, move slowly and explain your rationale as you introduce new terms. By being considerate and winning students, parents, teachers, and administrators' trust and confidence, you will be more likely to have your ideas and suggestions accepted.

Exhibit 1.1 presents a sample description for a school counseling program and the role of a counselor. You might use this description as part of a school brochure, student handbook, or faculty manual.

#### **EXHIBIT 1.1**

### The School Counseling Program and the School Counselor

The counseling program in our school is available to help students, parents, and teachers develop positive learning experiences. The program consists of a variety of services and activities, including individual and group counseling, parent and teacher consultation, group guidance, information services, referral assistance to other agencies in the community, and student assessment.

The school counselor is responsible for developing, scheduling, and evaluating program services and is assisted by the counseling advisory committee and the school principal. Primary services of the school counselor provide direct assistance to students in the school. For this reason, a major portion of the counselor's day consists of responsive services that help students with their academic, personal, and social development. Parent and teacher consultations with the counselor usually occur in the early morning before classes or during after-school hours.

The counselor is a licensed professional with training in human development, learning theory, counseling and consulting, tests and measurement, career development, educational and related research, and other areas appropriate to the practice of counseling in a school. The counselor's office is located in the school, and appointments can be scheduled by calling (counselor's phone), e-mailing (counselor's e-mail address), or writing to (school address).

## Leading the Charge

Regardless of the language you choose or how long it takes your school to adopt it, an important aspect of describing a program of services is the leadership role you take in the process. Remember that your leadership ability is paramount in helping the school build a successful program.

To survive and flourish as an elementary or middle school counselor, it is essential to identify and embrace the leadership role you have in the program and the larger school community. School counseling in the twenty-first century is not simply providing individual and group services to students. Rather, it is the orchestration of many services, some provided by you, the counselor, and some provided by other professionals. This orchestration, much like leading a major symphony, requires leadership characteristics and skills to develop working relationships, identify goals and objectives, and create appropriate action to demonstrate that everyone is playing the same tune and in the correct key (Baker & Gerler, 2008).

A first step in developing your leadership role is to assess your strengths in taking on this responsibility. What skills and knowledge do you already possess that will enable you to persuade people to create a comprehensive program of services and commit their involvement in carrying out its objectives? Next is to determine what additional knowledge you need to be a successful leader in your school. How can you obtain this knowledge—through workshops, professional associations, or more graduate training? A third step to consider is how to begin developing support for your ideas as a school leader. What will you need to do to win the confidence of your administration? Which teachers, support staff, and other school personnel are likely to support a comprehensive program, and how will you secure their support?

Throughout this chapter and book, you will learn how you, as a leader, can create a viable and valuable program for your school. Here are some starter tips for putting your plan into action:

- Know what you want to do. Plan the school counseling program around accepted
  counseling and related services and understand the literature and research to support
  your ideas.
- Enlist help. Identify school members—administration, teachers, parents, staff, and others—who will support you from the start. Recruit optimistic colleagues and administrators and tell them your plans.
- Respect school traditions and culture. Even though you might want to work toward
  changing old ways of doing things, understand the emotional ties that some people
  may have to historical aspects of the school.
- *Be inclusive.* Although you might identify people who give early support to your ideas, be careful not to exclude other people in the process. People who might disagree with initial plans could have constructive ideas that, when incorporated into the plan, will help make it better.

- *Listen, listen, listen!* As a counselor, one of your greatest strengths is your ability to listen fully to others without being judgmental. Use that skill in building support for the counseling program and for your leadership. This is particularly valuable when hearing the disagreements that people have with some of your ideas.
- Maintain a consistent stance. In an earlier book, William Purkey and I presented
  a professional counseling stance that consists of optimism, trust, respect, and
  intentionality (Purkey & Schmidt, 1996). Consider these characteristics and others
  that you believe will help you maintain a dependable leadership position in your
  school.

#### Focusing on a Comprehensive Program

By learning about yourself as a leader, gaining additional knowledge about the school counseling profession, and creating collaborative relationships in the school community, you place yourself in a stronger position to maintain a broad vision of what the program should be. This means focusing on the development of a comprehensive school counseling program.

All school counselors face the danger of feeling overwhelmed by the challenges that students, parents, teachers, and administrators bring. Sometimes, when you become overwhelmed, you might adopt a particular mode of operation because it is comfortable to do so. For example, a counselor who spends a major portion of her school day in a single activity, such as classroom guidance, individual counseling, or program administration, might do so because she feels comfortable and competent in this activity. Although such services are important, they do not, in and of themselves, establish a comprehensive school counseling program. As noted previously, a school counseling program ideally consists of a variety of activities and services, which aim at specific goals and objectives chosen as a result of careful examination and analysis of the needs of the school populations. You therefore want to move beyond routine reactions to situations and crises that emerge, and instead work according to a well-designed plan of counseling, consulting, and coordinating services.

All the suggestions and ideas in this guide relate to some aspect of a comprehensive counseling program. We can categorize these ideas under one or more of the four components of a comprehensive program—planning, organizing, implementing, and evaluating.

- 1. *Planning* is the process of assessing school and student needs, formulating a philosophy of school counseling that is consistent with the mission of the school, evaluating the current program (if there is one), and establishing and prioritizing future program goals.
- 2. Organizing entails the selection of specific objectives and program strategies. This selection process includes deciding who will provide which services. The selected goals and objectives assign specific responsibilities to counselors, teachers, and administrators, defining their roles in the school counseling program.



11

- 3. *Implementing* is the action phase of a comprehensive program. It involves the delivery of responsive services, such as counseling, consulting, coordinating, referring, and testing. Implementation of a comprehensive school counseling program also involves all the personnel who have responsibility for educating students in the school: teachers, counselors, media specialists, administrators, and others.
- 4. Evaluating is the phase of a program that determines success, examines weaknesses, and allows you to recommend changes for the future. In this edition of the Survival Guide, you will see that program evaluation is deemed essential to a comprehensive school counseling program. Effective programs are not guided merely by the intuitions, preferences, and desires of counselors and teachers. Rather, they are based on data that illustrate the needs of students and measure the outcomes of the services provided.

These four phases of a comprehensive school counseling program illustrate that to be successful you must move beyond traditional approaches to guidance and counseling programs. Exhibit 1.2 shows a few of the differences between traditional and comprehensive approaches. As you can see, the traditional guidance approach is counselor centered, informational in nature, and remedial in focus, whereas the comprehensive model focuses on serving broad populations with a wide spectrum of responsive services. The scale for program assessment in Worksheet 1.1, moreover, will help you evaluate how comprehensive or traditional your current program is. The scale emphasizes teacher input, group services, program planning, parental involvement, and other aspects of a comprehensive counseling program.

#### **EXHIBIT 1.2**

#### Comparison of Traditional and Comprehensive Programs

#### Traditional Program

- · Predominantly one-on-one services
- Informational and administrative in nature
- · Reactive to critical situations
- · Clerically oriented
- · Counselor dominated
- · No data used for program planning
- · Minimum use of group work
- Counselor's activities directed primarily by the school principal

#### Comprehensive Program

- · Balanced program of responsive services
- Preventive, developmental, remedial in nature
- · Proactive planning and goal setting
- · Service oriented
- · High level of teacher involvement
- · Data used for planning and evaluation
- · Extensive use of group services
- Counselor-led program development in consultation with principal and others





## **Program Assessment Scale**

*Directions:* Underline your response to each question, and fill in the respective point values in the blank spaces. Total the points for all twelve questions to determine how traditional or comprehensive your school counseling program is.

com	prehensive your school counseling program is.
	Do you spend most of your time in individual counseling and consulting with students? Not most (3 points); Yes (1 point); No, I do not do any individual counseling or consulting (0 points)
1	Does your program emphasize a wide range of services, such as group counseling, teacher and parent consultation, parent education, individual counseling, student assessment, and classroom guidance? Yes (3 points); Somewhat (1 point); No (0 points)
;	Do you lead the development, implementation, and evaluation of a comprehensive program of services? Yes, I take a leadership role in the program (3 points); I have a program, but do not always lead its development (1 point); No, the principal directs my activities (0 points)
	Are you involved with teachers in planning and presenting classroom guidance? Very much (3 points); Somewhat (2 points); Not at all (0 points)
i	Do you present all of the classroom guidance in your school? No, teachers also infuse guidance activities with their classes (3 points); Yes (1 point); We have no classroom guidance in the school (0 points)
6.	Do you spend most of your time in crisis intervention and remedial services? Not most (3 points); No, but I but I still feel that I spend too much time on this (2 points); Yes, most of the time (1 point); No, I do not do any crisis intervention (0 points)
	Do you have a written plan of goals and objectives that you revise annually? Yes, it guides program decisions (3 points); Yes, but the written goals and objectives are not actually implemented (1 point); No (0 points)
	Do you have an advisory committee to help guide your school counseling program? Yes an active committee (3 points); Yes, but not an active one (1 point); No (0 points)
	Are you overburdened with paperwork? Not really (3 points); Somewhat (1 point); Yes, most of the time (0 points)
;	Do you use assessment procedures with students, parents, and teachers in addition to other school data to establish program goals and objectives? Yes (3 points); Occasionally (1 point); Never (0 points)
11.	Are your teaching colleagues an important part of the school counseling program? Yes,

their input is sought and they participate (3 points); Somewhat, a few teachers are involved (1 point); No, it is my program to develop and implement (0 points)

12. Does your principal understand and support the services of the program? Yes, always (3 points); Usually (2 points); Rarely (1 point); Never (0 points) \_\_\_\_\_\_

*Scoring:* The closer to 36 points you score, the more comprehensive your program. The closer to zero points you score, the less comprehensive your program of services.



An example of the differences between these two approaches lies in the area of career information and development. In a traditional guidance program, the counselor assumes full responsibility for disseminating career information to students. At the elementary level, for example, a counselor could offer classroom guidance by presenting information about "the world of work." In a middle school, individuals or groups of students might receive occupational information from the counselor without any involvement of teachers.

In comprehensive programs, career information and development go hand in hand and are the shared responsibility of the entire school staff. Ideally, elementary and middle school teachers accept responsibility for integrating career information into their daily instruction. This infusion of career awareness helps students see how they can apply the subject matter in the outside world. It also enables students to learn which subjects relate to their interests and to particular careers. You can assist with this integration by planning career guidance lessons and activities with teachers, locating appropriate resources, and presenting special topics in the classroom. Throughout the school year, you design and lead individual and group activities to focus on specific career development needs of all students. In addition, you work with teachers to plan schoolwide activities that focus on career information and development.

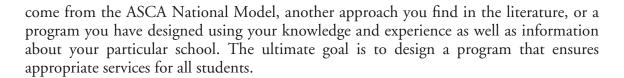
## Adapting the ASCA National Model and Other Approaches

In 2003, ASCA introduced a new model for designing and delivering comprehensive school counseling programs. You can find out about the ASCA National Model from the association's Web site at www.schoolcounselor.org and through other resources listed at the back of this guide.

The ASCA National Model for school counseling programs is intended to help practicing counselors create data-driven and results-based programs. The hope is that a national model will help counselors across the fifty states design, implement, coordinate, manage, and evaluate responsive services that enable students to achieve success in school. The ASCA National Model provides a framework around which counselors can design and develop their programs (American School Counselor Association, 2005). Just because the profession now has a national model, however, does not mean that all school counseling programs will look and function the same. Each elementary and middle school is different, and the comprehensive counseling program that you design and implement in your school will reflect those differences.

The ASCA National Model is relatively young, and research about its efficacy has not yet been fully explored. In the past, authors and researchers have presented other models or structures for designing and implementing comprehensive programs. For example, Gysbers and Henderson (2000) are two notable authors and researchers who developed an approach to comprehensive program planning and evaluation. Likewise, VanZandt and Hayslip (2000) offered a systemic planning model and provided examples of other programmatic approaches from the literature. More research is needed to verify if any particular model or approach is better than others in delivering effective services.

Your responsibility is to find or create a programmatic structure that works in your school to serve students, parents, teachers, and others. An important part of your leadership role as an elementary or middle school counselor is to select an appropriate model or structure with which to build a comprehensive program of services. Such a structure may



#### Advocating for All Students

Elementary and middle schools reflect the populations and communities they serve. Typical schools consist of students who bring a range of hopes, challenges, and needs to class each day. Counselors and schools that design comprehensive programs of responsive services understand their role in advocating for all students, not only those who show promise but also those who struggle academically, personally, or socially.

The American Counseling Association (ACA) endorses advocacy competencies that include three levels of focus for school counselors: (1) the client/student, (2) the school/community, and (3) the public arena (Ratts, DeKruyf, & Chen-Hayes, 2007). A few examples of student-level competencies include

- Identifying students' strengths and resources
- Helping students develop self-advocacy plans
- Helping students identify barriers to their development
- Developing an initial plan of action to address identified barriers

Examples of school- and community-level competencies include

- Identifying environmental factors that influence student development
- Developing alliances with groups working for change
- Developing a plan for dealing with probable responses to change

Examples of public-arena-level competencies include

- Recognizing the impact of oppression and other barriers to healthy development
- Communicating information in ways that are ethical and appropriate for school populations
- Supporting existing alliances for change

The examples here are only a few of the extensive list of ACA advocacy competencies (see also Toporek, Lewis, & Crethar, 2009). It is important for you to gather and implement strategies that will support student development by eliminating barriers to learning and addressing social justice for all students. By doing so, you not only advocate for individual students but also encourage all students to empower themselves. For many students, their school failure relates to historic oppression and other barriers, which have to some degree contributed to the "achievement gap" in public education. Your advocacy on behalf of students, the school and community, and the public at large is important in addressing this issue.

One way that you can advocate for all students is by observing and listening to the culture of the school. At times, schools pass policies or develop programs that, though well intended, might discriminate against certain groups or individual students. When you see this happening in your school, it is imperative that you take action. Point out to the



principal and teachers what you have observed or what you have heard, and help them understand the implications for all students in the school. For example, one elementary school started a program for students to bring their fathers for a turkey lunch before Thanksgiving. The counselor pointed out that some students did not have fathers, and others had fathers away in military service. After listening to the counselor, the principal and faculty decided to change the program to "Bring a Family Member to Lunch."

By advocating for all students, you demonstrate the democratic principles on which our educational and political systems were founded. Taking this professional stance is another way to win support from the principal, teachers, and parents. With their support, you are better able to describe and define the scope and limits of your role as a school counselor within a comprehensive program. For this reason, seeking input from administrators, teachers, and parents about the program and your role as counselor is essential.

#### **SEEKING INPUT**

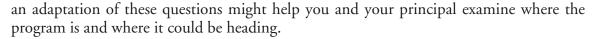
A comprehensive school counseling program does not belong to one person and is not your sole responsibility as an elementary or middle school counselor. For this reason, the first step in establishing your program is to seek input and win cooperation from your teaching colleagues. When you make program decisions in isolation, out of reach of your teaching colleagues, services may tend to get out of touch with the needs of the school. As a result, the program may lose support from the faculty.

You may not win the total support of the faculty in the school, but you do want the majority of teachers to believe that the services you provide and the parts of the program for which they are responsible are important to meet the educational goals for all students. This is also true for your principal and the larger school community. If you succeed in convincing the school community of the counseling program's indispensability in meeting students' needs, you will win the support of a broad audience for the leadership you provide in designing an overall program of services. Winning the support of your colleagues and parents is the next step in the process of building a program.

#### Winning Support

The first person to include in the decision-making process for developing a comprehensive program is the school principal. If you have replaced a counselor, you want to assess how the principal viewed the program in the past. When starting a new counseling program, you should determine what expectations the principal has for this addition to the school. If you are a veteran counselor, you want to maintain a strong working relationship with the principal. In all cases, you should schedule a time at the beginning of the year to meet with your principal and gather insights and expectations about your role.

Before scheduling this meeting with the principal, it may be helpful to do some preparation. Whether you are replacing a counselor, beginning a new program, or revising an existing program, make a list of questions for your interview. You may want to memorize these questions so your interview is relaxed and spontaneous rather than stiff and structured (as it can be when reading from a prepared list). Although the following questions and explanations are designed to help you prepare to replace a counselor, you can adapt them to fit your own situation. If you are a veteran counselor, for example,



#### Questions to Ask the Principal

- 1. What was the most beneficial service offered in the school counseling program last year? The principal's answer to this question will help you assess his or her priorities for the program. This information enables you to compare your philosophy with the principal's expectations. By comparing your views with the principal's, you will know how much work you have to do to convince the principal of why a comprehensive school counseling program can benefit an elementary or middle school.
- 2. Was there an annual plan for the school counseling program? If there was a plan, you may have seen it during your interview for this counseling position. If you did not see one, ask about it. An annual plan will give you a clear idea of what the past program looked like. If the principal indicates that there was no written plan, this is an excellent opportunity to mention that you would like to create one to give the program a specific mission, goals, and direction during the year and an adequate evaluation at the end of the year.
- 3. Do classroom teachers integrate or infuse guidance lessons in their daily instruction? The principal's answer to this question will indicate how the school views guidance and who has responsibility for it. You might ask whether there is a guidance curriculum—learning goals and objectives that are part of the overall school curriculum. Some states and school systems have developed guidance curriculums for every grade level. If this is true in your school, do you know who has responsibility for implementing the curriculum? If you find that teachers are integrating guidance activities into their daily instruction, you will know that you have a strong foundation for a comprehensive school counseling program. However, if you find that the previous counselor had sole responsibility for classroom guidance, much work will need to be done to include the types of responsive services found in a comprehensive program.
- 4. Are teachers involved in an advisement program? This question is most relevant for middle schools, but can also pertain to elementary programs. By an advisement program, I mean procedures through which all students receive information about their academic progress, school programs that may assist them, and community services that could help in their development. If teachers are active in an advisement program, it is necessary to determine the school counselor's role. A comprehensive school counseling program often includes a type of advisement program that involves teachers, and for which the counselor might have coordinating responsibility. The counselor also provides staff development services for teachers to learn effective advising skills. A strong advisement program can be the heart of a school counselor's referral system.
- 5. Is there an advisory committee for the school counseling program? Building a successful comprehensive program that reflects the needs of the school and community requires the input of others. If in the past the counseling program had an advisory committee, encourage the principal to continue with one. If there is currently no committee, ask the principal to suggest names of teachers and parents who might serve. In middle schools, you also could recommend that students have representation. If your school has numerous committees, you may want to recommend that an existing committee serve as the advisory group for the counseling program—you will win favor with the teachers by combining your initiative with another committee's objectives.

Once established, the advisory committee will help you: (a) assess student needs, (b) design a comprehensive program, (c) inform the faculty and staff about program goals and their respective roles in reaching these objectives, and (d) evaluate services for the year. An advisory committee enables you to win support from the faculty for program decisions and changes. It also encourages the staff to accept responsibility for various aspects of the program.

6. What about parental involvement in the school? A comprehensive counseling program benefits from volunteers and parents who are involved in their children's education. A school that prides itself in strong parental involvement and volunteer programs is in good shape to establish a comprehensive counseling program.

How your principal answers this question may give you an indication of how welcomed parents are in the school. School climate, which has a bearing on student achievement and overall school effectiveness, is affected by parent attitudes. As the counselor, you can assist the principal in strengthening parents' relationships with the school, which would improve school climate and thereby improve student performance.

7. Is the counseling center located in an ideal place, and is it adequately furnished? If you have begun working as a school counselor, you have already assessed the facilities and made preliminary judgments. If your assessment is positive, you will not need to ask this question. If, however, there are some aspects of the counseling center that bother you, you may want the principal's perceptions.

The principal will be able to educate you about funding limitations, space restrictions, and other realities that have an impact on the placement and furnishings of a counseling center. If the principal is open to suggestions for changing the center, you may want to have a few ideas in mind. For example, suppose you are in an elementary building with three stories, and the counseling center is in the basement at the far end of a dark hall. You may want to emphasize that student access to the counselor is paramount to a successful program, and that kindergarten and first grade children would probably not be comfortable visiting the counselor under these conditions. You might ask whether any alternatives might be possible.

When focusing on facilities of the counseling center, it is wise to emphasize their impact on the program and on students, parents, and teachers. Avoid mentioning your own welfare, preferences, and tastes. The most important factor is how appropriate facilities contribute to a positive difference for clients the program intends to serve.

Is the furniture adequate? Are there adult-size chairs as well as student chairs? Is there a telephone for making confidential referrals and following up on cases? Is the center sufficiently private for confidential sessions with students, parents, teachers, and others? If some of the facilities are less than adequate, ask your principal how you can help improve the situation. Worksheet 1.2 provides a simple checklist to evaluate your facilities.

Because elementary and middle school counselors frequently work in old buildings designed and constructed before counseling programs existed, adequate facilities are sometimes unavailable. Take heart. Remember, just because the broom closet or boiler room is the only available space does not mean it has to look and function like a broom closet or basement. Use your imagination, ask teachers for ideas, and renovate!



### WORKSHEET 1.2

# Facility Checklist for a School Counseling Center

Directions: Check Yes or No for each of the items on the list.

	Yes	No	
Copyright © 2010 by John Wiley & Sons. Inc.			The center has adequate space for small group sessions.
			The counselor's office has audio and visual privacy.
			A reception area exists for waiting and reviewing materials.
			The center has a display area for educational and career materials.
			The counselor has a telephone and desktop computer.
			There is storage area for equipment, toys, games, and materials.
			The center has appropriately sized furniture for students and adults.
			There is at least one table for group activities.
			The counselor has access to a conference room.
			There is a sink for washing hands and cleaning up paint, clay, and so forth.
			The center has a computer for student self-instruction and guidance programs.
			The counselor has access to a TV monitor for video, Internet, and closed circuit use.
			The school has a secure room elsewhere in the building in which records are stored and teachers can have access without disrupting services of the counseling program.





- 8. What has been the most successful service offered in the counseling program? If the principal has an answer, you may want to follow up by asking how he or she evaluated the service. In other words, on what basis does this principal believe this service was successful? The principal's response will give you insight into the kinds of accountability processes that have existed in the program. You will want to stress the importance of evaluating services so that the program can be altered each year to meet the needs of students, parents, and teachers.
- 9. What service or activity, if any, would the principal prefer to discontinue? Sometimes principals and counselors do not communicate sufficiently about the program. If your principal has allowed some services to continue, despite his or her feelings about them, you should know this up front. If the principal dislikes a service that you believe is important, you can examine what aspects of the service have been discomforting and negotiate changes to make it more palatable.

As a follow-up to this question, you might ask about activities that the principal wants you to handle, but that have no relationship to school counseling. As a member of the school staff, you will want to participate and accept your fair share of responsibilities to help the school run smoothly. Although you want to be involved, however, too many extra duties or administrative functions can detract from your primary counseling role, and might even defeat your purpose in the school.

The sample questions for principals in the previous paragraphs provide a starter list that you can tailor to suit your situation. Having an open, honest discussion with your principal sets the stage to win support for a comprehensive school counseling program. The questions for principals may also be adapted to help you survey your teaching colleagues to assess what teachers think will make a good program. Without knowing what they think you are less able to gain their support, which, along with that of the principal, is essential for the success of a school counseling program. Teachers' support is also important in helping you convince them of their role in assisting with student development.

#### Sharing Ownership

Winning support from your principal is the first step toward including your colleagues in planning and implementing a comprehensive program. As noted earlier, an advisory committee is an excellent vehicle through which to gain their cooperation. After discussing the idea of a committee with your principal, you will want to select members. This selection might come from the principal's recommendations or from parents and teachers who volunteer. The people selected for this committee should advocate a strong counseling program, believe that the program is the responsibility of all staff members, and be willing to attend committee meetings during the year.

If you and your principal decide to seek volunteers, you could make an announcement to the staff about the committee at a faculty meeting or through a memo to the teachers. You might consider following up your announcement with discussion at a faculty meeting. Exhibit 1.3 is one example of an announcement. The last part of Exhibit 1.3 includes a sample form that you could adapt for potential committee volunteers.

#### **EXHIBIT 1.3**

#### **Advisory Committee Volunteers**

Dear Teachers:

The principal, Mrs. Jones, has asked that we form an advisory committee for the school counseling program. This committee will consist of teachers, students, and parents, and will guide the counseling program during the year. The committee will

- · Design a needs assessment procedure and make program decisions based on the results of this assessment
- · Determine how classroom teachers will use the guidance curriculum during the year
- · Assist the counselor with the design of a schedule of services
- · Help the counselor determine topics for group counseling and group guidance
- · Focus on school climate and recommend activities to improve the learning atmosphere
- · Help the counselor design procedures to evaluate the program during the school year

The committee is to meet before the end of September, and will meet three more times during the year. The school counselor will chair the committee.

Mrs. Jones will select committee members next week. If you are interested or can recommend students and parents for the committee, please complete the form below and return it to the counselor's mailbox. Mrs. Jones will announce the committee members at our next faculty meeting.

Thank you for your assistance!

Advisory Committee Form				
Name:				
Please check the statements that reflect your wishes.				
I would like to serve on the School Counseling Advisory Committee.				
I nominate the following student for the committee:				
I nominate the following parent for the committee:				
Home Phone:				
Please return this form to the counselor's mailbox				



During the year, your advisory committee will help you and the teachers plan events and activities to focus on schoolwide guidance, parent involvement, student development, and school climate. As these activities are implemented, the involvement of students, parents, and teachers will be essential. This is another illustration of how the school counseling program belongs to everyone.

Letting everyone share ownership in the counseling program gives you support that is vital for functioning as a school counselor across a comprehensive program of services. Such support enables you to delineate clearly the expanded services of the program.

#### DEFINING WHAT YOU DO: A GLOSSARY OF RESPONSIVE SERVICES

As mentioned earlier in this chapter, school counseling is a broad professional practice that includes preventive services, developmental activities, and remedial interventions. As such, counseling in schools encompasses a wide variety of activities and services. The ASCA National Model adopted the term *responsive services* to describe many of the activities that school counselors perform to meet the needs of students. The term is appropriate because almost all of the services implemented by counselors in schools—such as counseling, consultation, group work, assessment, and coordination—are usually chosen in response to an identified need or situation.

An important characteristic of a successful school counseling program is the awareness people have about your role as a counselor. To be successful, you want to educate students, parents, and teachers about all the responsive services that you implement and how these services help students achieve academically, develop appropriate personal characteristics and self-worth, and learn valuable social and life skills.

One way to help others learn about your role as a school counselor is to list your functions, with a brief description of each, in a faculty manual, student handbook, PTA or PTO newsletter, or other resource. The first step is to identify what services and functions you believe are important to the program.

#### **Identifying Responsive Services**

The following sections will help identify and describe the services of a comprehensive school counseling program. Depending on your audience—students, parents, or teachers—you may need to adjust the language accordingly. You could use this description in a handout or on your school counselor's Web page.

#### Individual Counseling

Professional school counselors provide individual sessions for students to assist with a variety of educational, career, and personal concerns. The primary purpose of these sessions is to help students explore their concerns, make appropriate plans of action, and be successful in following through with their plans. Typically, the counseling provided is preventive and developmental in nature. Occasionally, school counselors provide counseling to help students remedy a problem, and these are usually short-term helping relationships. When more time is necessary for such counseling relationships, a school counselor will often

encourage the family to use treatment opportunities in the community, such as private counselors, mental health centers, or other agencies. In instances in which other treatment opportunities are not available to families, an elementary or middle school counselor may decide to continue counseling a student as long as progress is apparent.

#### Individual Planning

Many contacts with individual students will not involve counseling relationships. Elementary and middle school students benefit from assistance in making decisions about school, academic subjects, extracurricular activities, career interests, and other matters related to their educational development. In such individual sessions a counselor's role is to provide information and other assistance in helping students make appropriate choices. These sessions may occur a single time, or may include ongoing sessions with particular students.

#### Group Counseling

In some instances, students help one another by working in groups with leadership from a counselor. Group counseling allows students to share ideas about specific issues, such as problem solving, career choices, educational planning, and peer relationships, as well as helping them use these ideas to resolve their concerns. Group sessions usually involve small groups of students led by a counselor and meet once or twice a week for a specific number of sessions. An advantage of group over individual counseling is that it can often be a more efficient use of the counselor's time. In addition, students gain personal confidence and social skills by learning to empathize with and help one another.

#### Group Guidance

School counselors often meet with groups of students to help them learn specific information about themselves (for example, testing results) and their development. Commonly referred to as group guidance, these instructional groups can be large, such as classroom size, or relatively small, such as three to five students. Ideally, teachers also lead these types of activities in their classrooms. Guidance groups usually focus on topics related to one or more goals and objectives in a guidance curriculum. As an example, a teacher might integrate activities about healthy peer relationships into a social studies unit.

Group guidance also can be part of a student-teacher advisement program. Whether led by a counselor or a teacher, guidance groups are instructional in nature and focus on such topics as self-concept development, study skills, friendship, health habits, career information, and good citizenship.

#### Guidance Curriculum

Some schools design learning goals and instructional strategies to assist students with personal, social, career, and educational development, and integrate these goals and strategies into the school curriculum. The intent is to have classroom teachers incorporate these goals and objectives into daily instruction. School counselors assist with this curriculum by planning its integration with teachers, providing resources and materials,

and presenting some activities with teachers in the classroom. You will learn more about this service in Chapter Five.

#### Student Appraisal

Counselors help students, parents, and teachers by gathering information about student abilities, behaviors, and achievement in order to help make appropriate decisions about educational placement and instruction. In helping with these decisions, counselors use tests, inventories, observations, interviews, and other procedures to gather information.

#### Referrals

An important role for school counselors is to serve as referral agents when students and their families require assistance from other programs and services in the school system or from agencies outside the school. Counselors work closely with teachers and administrators in these referral processes. Key to being a successful referral agent is the counselor's knowledge and working relationship with other helping professionals in the school system and community.

#### Consultation

Schools help students develop to their fullest potential when everyone works together. For this reason, counselors consult with teachers and parents to plan appropriate services for every child. These consultations typically focus on the needs of the individual child, but sometimes counselors lead group consultations for teachers and parents to focus on specific issues and topics. For example, a counselor might present a workshop for teachers to learn about indicators of child depression, or might lead an education group for parents to discuss child-rearing techniques.

#### Coordination

A school counseling program includes a wide range of services and activities that require coordination for smooth administration, and for which the counselor assumes primary responsibility. The preceding paragraphs offer a sample of typical counselor functions and responsive services. Use them as a guide to develop a list that suits you and your school's counseling program. As you can see, responsibility for many activities is shared. Part of your role is to coordinate these many functions. Your next step in program development is to determine areas of shared responsibility: Who does what?

#### Communicating Your Role

As noted earlier, having a lexicon or description of your services is just the first step in defining what you do in your elementary or middle school. More important are the processes you use and actions you take to communicate your role to students, parents, teachers, administrators, and the community.

This *Survival Guide* devotes considerable attention to ideas and strategies that you can use to help people understand their roles in the school, so I will not devote much space to




the topic here. However, there are three essential points that might help you create and communicate a role that is professionally satisfying and rewarding:

- 1. *Use existing avenues of communication.* For example, if you have regular faculty meetings, PTA or PTO meetings, assemblies, or other gatherings in the school, place yourself on the agenda each time and say something about what the counseling program is accomplishing. If your school puts out a newsletter periodically, write a "Counselor's Column" and share useful information for students, parents, and teachers.
- 2. Commandeer a bulletin board. Sometimes counselors shy away from being responsible for bulletin boards in the school, and this reluctance is understandable. Sometimes managing bulletin boards becomes a full-time job and takes counselors away from their primary responsibilities. Nevertheless, having control of at least one bulletin board can be an excellent way to communicate what you and the counseling program are doing in school. Be sure to include samples of students' drawings and other work if appropriate, because they will attract attention to your announcements.
- 3. Launch your program into cyberspace. In this rapidly changing world of advanced technology, it is essential that the counseling program be visible on all school communications, such as school newsletters, student handbooks, and the Internet. Ask for space or links on your school's Web site to feature the school counseling program.

These three ideas only scratch the surface of ways to communicate your role in a comprehensive school counseling program. What is most important, and stressed throughout this book, is the effort you make to communicate the role as you understand it in order to take professional command of who you are and what you do in the school.

In this chapter, you have learned about ways to describe and define a comprehensive school counseling program. This guide takes the position that planning, organizing, implementing, and evaluating a program of responsive services are key to your survival as a school counselor. To be successful in this endeavor, seek input from others and share ownership of the program. The next step is to determine the responsibilities that various players—administrators, teachers, and counselors—have in making a comprehensive program of services a reality. Chapter Two offers suggestions for determining these responsibilities, identifying your role, and learning to balance your time across the many services of a comprehensive eschool counseling program.



 $\bigoplus$ 

# Index

Page references followed by fig indicate an illustrated figure; followed by e indicate an exhibit.

#### A

Accessible counseling center, 54fig
Accountability: competencies related to,
251e; strengthening your professional,
270

Advisory committee: Advisory Committee Form, 21e; Advisory Committee Volunteers, 21e; getting referral information out through, 63; seeking input from, 17–18, 207–208; sharing program ownership with, 22

Advisory Committee Form, 21*e*Advisory Committee Volunteers, 21*e*Advocating for students, 15–16
Affective education, 105–106
After-school child care, 167

Akos, P., 8, 94

Al-Anon, 188

Alateen, 188

Alcohol-related problems: assessing your own, 263; counseling children from homes with, 189–190; description and indicators of, 187–188*e*; intervention for, 188–189; prevention of, 191–192

Alcoholics Anonymous, 188

Amatea, E. S., 194

American Counseling Association (ACA), 69, 73, 81, 150, 238

American Personnel and Guidance Association (APGA), 73

American School Counselor Association (ASCA): advocacy competencies endorsed by, 15–16;

ASCA ethical code and standards of, 150, 238, 241, 245, 254; ASCA Ethics Committee of the, 246; organizing group counseling guidelines by, 81; *Professional School Counseling* journal of, 8; School Counselor Competencies by, 248, 249*e*–251*e*, 268; Web site of, 241. *See also* ASCA National Model

Annual plans: Annual Planning Sheet worksheet, 50; description of, 17

Appraising: description of, 24, 96–97; determining level of student learning readiness by, 105–106; interviewing component of, 101; Learning Objectives Summary worksheet, 98; observing component of, 99–101; reviewing records component of, 101–102; testing component of, 97, 99

ASCA ethical code, 238, 241, 245, 254 ASCA Ethics Committee, 246

ASCA National Model: counseling services guidelines of the, 84; on delivering classroom guidance, 94; as fundamental to ASCA competencies, 251; on infusing guidance curriculum with school's, 104; integrating guidance suggestions by the, 105–106; *Professional School Counseling* resource on using the, 67–68; school counselor programs based on, 14–15, 27; setting goals process by using, 49. *See also* American School Counselor Association (ASCA); School counseling programs

ASCA School Counselor Competencies, 248, 249e–251e

Assessing programs: Middle School Parent Needs Assessment, 45; Primary Student Needs Assessment, 44; questions used when, 42-43, 47; School Climate Survey, 48; Teacher Needs Assessment, 46  $\mathbf{C}$ Assessing Your Cultural Encapsulation worksheet, 126 Assessment: childhood depression, 178–179; crisis referrals, 155; Middle School Drug and Alcohol Assessment questions for, 191e; of parent needs, Carr, T., 33 221-222; self-assessment, 258-261; of your physical well-being, 262-263 Association for Supervision and Curriculum Development (ASCD), 104 Authority: crises and first lines of, 145-146; crisis team, 146-147; school principals as the ultimate school, 201 В Baker, S. B., 10 Balancing time. See Time management Ballard, M. B., 157 Bartolomucci, C. L., 161 Bauman, S., 161 Behavior issues. See Classroom behavior Behavioral approaches, 196 "Being with vs. doing to" activities, Children. See Students 214-216 Chronic illness, 186-187 Beliefs: acting on danger to student, 182; multicultural awareness and, 136; student's self-efficacy, 106 Bhat, C. S., 69 Bibliocounseling, 133, 168 Bilingualism, 135 Birthday greetings, 215 Blame, 264 Bodenhorn, N., 157 Bowman, R. P., 34, 114 Bradshaw, C. P., 160 Brief counseling: benefits of using, 77–78; description of, 76; seven steps to, 77*e* "Bring a Family Member to Lunch" program, 16 Brochure (school counseling), 32e Brophy, J. E., 91 Bulletin board notices, 25 Bully Busters (Horne, Bartolomucci, &

Monitoring Student Assertiveness and Coping Skills form, 162e; passive and aggressive types of, 161; scenario on fear of, 86; scope of, 160

Canter, L., 119, 211, 232 Canter, M., 119, 211 Career development, 117-118 Carney, J. V., 160 Case card, 65e Celebrating events, 204 Center for Public Education, 109-110 Challenger disaster (1986), 143 Character education, 109 Chat rooms, 69 Checklist of Crisis Guidelines, 148e Chen-Hayes, S. F., 15 Chibbaro, J. S., 163 Child abuse: description and forms of, 184-185; reporting, 185; resources and guidelines for dealing with, 185-186. See also Violence Child study committee, 111 Childhood depression: assessment of, 178–179; common indicators of, 179; recognizing clues to, 182. See also Emotional stress; Suicidal students

Clark, M. A., 96 Classroom behavior: behavior management plan to improve, 213*e*; character education to improve, 109; guidance curriculum on positive, 118–120; Monitoring Student Assertiveness and Coping Skills form, 162e; scenario on concerns about, 103; strategies for facilitating positive, 118–119. See also Discipline; Students

Classroom guidance: Classroom Guidance Evaluation Form worksheet, 95; crisis intervention, 152; delivering, 94, 96; as extension of counseling services, 200. See also Guidance

Classrooms: guidance lessons integrated into, 17; observation of students in, 99-101

Cockman, C. R., 94 "Code Blue" student clubs, 112 Cognitive interventions, 129-130 Colbert, R. D., 84, 237 Cole, C. G., 68

Cole, J.C.M., 160, 161

Collaborative teacher-counselor relationship: affective education through integration and,

Newman-Carlson), 161

Bullying: characteristics of, 160-161; cyberbullying

form of, 163; guidance curriculum on, 161–163;

105–106; being with versus doing to type of, 214–216; character education and, 109; consultation and, 86–87 fig; educational planning and placement through, 110–112; establishing, 200–202; facilitating student homework through, 109–110, 172; for helping ELL students, 135; improving instruction and test results using, 112–117; movement toward, 104; parents working with the, 201; providing lifetime learning through, 118–120; relating personally component of, 202–206; relating professionally component of, 206–213; student career development through, 117–118; understanding guidance as mutual responsibility of, 106–108. See also Relationships; School counselors; Teachers

Columbia Shuttle disaster (2003), 143 Commercial parent education programs, 232

Communication: among all specialists working with students, 122; crisis intervention role of, 145; crisis plan for notifying superintendent's office, 149e; parent conference, 223–225; sending hand-written, 208; special events, 222; technology-based, 69–70; test reporting to parents, 223. *See also* Feedback

Communication strategies: bulletin board, 25; cyberspace, 25; existing avenues of communication, 25; letters and communiqués, 225–227; memo to parents, 227e; progress letter to parents, 226e; PTA/PTO presentations as, 227–229; for school counselors, 24–25; technology-based, 69–70; worksite visits as, 222–223

Community: becoming affective part of the, 5; becoming familiar with illicit drug use in, 191; communicating your role in the, 24; competencies for working with, 15; coordinating responsive services with resources of, 86, 189; counseling services explained to, 7; crisis intervention and the, 141–157; developing relationships with your, 197; drug prevention efforts of the, 192; ethical responsibilities to, 244-245; gathering information on your, 218-222; guidance integration with, 107; helping students and families orient to new, 67, 221; locating translators and interpreters from, 135; providing families with information on, 88-89, 134, 136, 166, 170, 184, 187, 188, 194; providing students with career information from, 117; seeking input from, 16; specialists in your, 125; volunteering in the, 33-34, 266

Competences. See School counselor competencies

Comprehensive program. See School counseling programs

Confidentiality issues: during counseling, 72; suicidal students and, 182

Consulting: Classroom Guidance Evaluation Form, 95; counselor-teacher-consulting relationship, 86–87 fig; delivering classroom guidance, 94–96; delivering instruction, 89, 91–92, 93–94; description of, 24, 86; Information Request worksheet, 90; providing information, 88–89; "Six Magic Steps" for situational, 87–88; Teacher In-Service Survey worksheet, 92

Coordinating program: coordinating a teacher advisement program, 68; coordinating teacher advisement program, 68; following up activities, 66; helping with school transitions, 67–68; keeping records, 65; organizing a peer helper program, 66–67; orienting students, parents, and teachers, 67, 221; receiving referrals, 63; sample case card, 65*e*; scheduling services, 63, 65; Teacher Referral Form, 64; using technology for, 68–70; tips on activities for, 59; using volunteers, 67

Coordination service, 24 Cornell, D. G., 160, 161 Costin, A., 184

Counseling: abused children, 185-186; behavioral approaches to, 196; brief, 76-78; of children dealing with divorce, 163-167; children experiencing loss, 192-193; children with school phobia, 196-197; children struggling with alcohol-related problems, 189-190; chronic or terminal illness and guidelines for, 187; crisis, 154-157; culturally diverse students and, 138-140; developmental, 152-153; exceptional children and, 127-128, 131, 133; as extension of instructional program, 200; group, 23, 78-82e, 170; individual, 22-23, 72-76; interviewing children, 75e; offering students and parents outside resources for, 202; parent and teacher, 81-83; psychodynamic approaches to, 196; qualities and characteristics of, 72; questions about your, 85e; relating educational progress of students to, 201; students exposed to violence, 194–195; voluntary issues of, 252–253; your philosophy and effectiveness in, 83-85. See also Responsive

Counseling centers: assessing location and facilities of, 18; brightening up, 216; designing, 49, 51–53; elementary school, 51fig–52, 76; Facility Checklist for a School Counseling Center, 19; inaccessible, 53fig; middle school, 52fig; receiving

referrals at, 63. See also School counseling programs

Counseling Children (Thompson, Rudolph, and Henderson), 74

Counseling supervisors, 239–240

Counselor-teacher consulting relationship, 86–87fig "The Counselor's Bag" (introductory activity), 34 Crethar, H. C., 15

Crises: characteristics of, 143; types of, 143–144 Crisis counseling: assessment procedures during, 155; follow-up and evaluation of, 156–157; plan of action for, 155–156; questions to explore need for, 154–155

Crisis In-Service Survey worksheet, 150

Crisis intervention: crisis counseling component of, 154–157; importance of preparing for, 141–142; management following trauma or tragedy, 157; planning for, 144–150; preliminary preparation for, 142; preventive activities and programs for, 152–154; staff development for, 150–152

Crisis plan: factors to consider for, 144–146; general guidelines included in, 147–148*e*; instructions for communicating with superintendent's office, 149*e*; specific procedures outlined in, 149–150

Crisis planning factors: authority, 145–146; communication, 145; emotional and psychological stress, 145; media, 144–145; safety, 144

Crisis teams: education on abuse indicators provided by, 185; formation and preparation of, 146–147 Cultural celebrations, 138

Cultural differences: celebrating, 138; community resources for understanding, 136; general guidelines for working with, 122–126; guarding against insensitivity toward, 215; guidance and counseling services in context of, 138–140; understanding and accepting, 106

Cultural encapsulation: assess your, 126; definition of, 124

Cultural sensitivity, 135

Culturally diverse students: community resources for, 136; guidance and counseling services for, 138–140; issues to consider for, 136; A Multicultural Checklist worksheet, 137

Cumulative Record Survey worksheet, 220 Curriculum. *See* Guidance curriculum; School curriculum

Cyberbullying, 163

#### D

Davis, T. E., 76 Death loss, 192–193 Decision making: advisory committee role in, 17–18; advocating for all students driving, 15–16; career development, 118; Ethical Decision-Making Checklist worksheet, 256; seeking input for, 16–18; winning support from principal for, 16–18

DeKruyf, L., 15

Delivering instruction. *See* Instructional presentations

Delivery competences, 250e
Depression. See Childhood depression
Developmental counseling, 152–153
Dial-at-home activity, 214
Dinkmeyer, D., Jr., 232

Disabled children. *See* Exceptional children
Discipline: advocating for positive school, 119–120,
211, 213; Behavior Management Plan to improve,
213e; in-service education for teachers on, 119. *See*also Classroom behavior

Discussion groups, 69, 230, 232

Diverse students: community resources for culturally, 136; culturally, 136–140; English Language Learners (ELL) as, 134–135; exceptional children as, 127–134; general guidelines for working with, 122, 124; guarding against insensitivity toward, 215; responsibility to intervene on behalf of, 121–122; School and Community Specialists worksheet, 125; Student Services Record worksheet, 123; understanding social and cultural differences of, 106. *See also* Students

Divorce: guidelines for working with children of, 165–166; impact on children by, 163–164; suggestions for working with parents during, 166–167; Wallerstein's six psychological tasks to deal with, 164–165

Dougherty, A. M., 86 Dreikurs, R., 120, 211 Drouhard, N., 184 Drug use. *See* Substance abuse

#### E

E-mail: discussion groups and listservs, 69; receiving referrals through, 63

Eder, K. C., 83

Edinburgh Middle School Continuing Progress Award, 112e

Education for All Handicapped Children Act (1975) [Public Law 94–142], 127

Elementary school counseling centers: accessible, 54fig; inaccessible, 53fig; individual versus group activities used in, 76; layout and example of, 51fig-52

Emotional stress: bullying and, 86, 160; chronic or terminal illness and, 186–187; crisis intervention and issue of, 145; divorce and, 163–167; learning to manage your own, 171; of loneliness and shyness, 168; sources of, 170–171; strategies for helping children with, 171. *See also* Childhood depression

Emotional well-being: avoiding blame for, 264; handling stress for, 264–265; importance of, 264; seeking support for, 265; taking time alone for, 265

Employee assistance program (EAP), 83
"Empty Chair" (role playing), 133
English Language Learners (ELL), 134–135
Ethical Decision-Making Checklist worksheet, 256
Ethical issues: ASCA ethical code, 238, 241, 245, 254; ethical standards for technology use, 69; responsibilities to colleagues and professional associates, 243–244; responsibilities to maintain ethical standards, 246–247; responsibilities to parents, 242–243; responsibilities to the

parents, 242–243; responsibilities to the profession, 245–246; responsibilities to the school and community, 244–245; responsibilities to students, 242; responsibilities to yourself, 245. See also Legal issues

Ethical practice: advertising your services, 248–251; ASCA and professional ethical standards for, 238, 241, 245; caring for yourself, 255; Ethical Decision-Making Checklist worksheet, 256; following through, 253; Four-Way Test for ethical relationships and, 247*e*–248*e*; general guidelines for, 247–255; informing parents, 254; knowing when you've gone far enough, 252; seeking assistance from others, 254–255; understanding volunteerism in counseling, 252–253; understanding your values, 254

Evaluating services: accounting for your time as, 54; Group Counseling Evaluation, 57; methods used for ongoing, 56; Middle School Counselor Monthly Report, 55; Parent Evaluation Form, 61; Student Evaluation of a Middle School Counseling Program, 60; Teacher Evaluation Form, 62; Teacher Form for Individual Counseling Evaluation, 58

Evaluation: of crisis counseling, 156–157; of instructional presentations, 94; Parent Education Evaluation worksheet, 235; Workshop Evaluation Form for, 211, 212

Exceptional children: cognitive interventions for, 129–130; consulting with parents of, 133–134; counseling strategies for, 131, 133; general

suggestions for counseling, 127–128; IDEA and Section 504 on, 128–129; siblings of, 128; token economy systems used with, 130–131, 132 Exchange greetings, 204 Exchanging greetings, 204 Exercise/physical fitness, 262–263

#### F

Facility Checklist for a School Counseling Center worksheet, 19

Faculty meetings: seeking input during, 207–208; sharing information during, 208

Falls, L., 7

Families: communicating with, 222–230; gathering knowledge about, 218–222; helping them orient to new community, 67, 221; home visits to, 221; providing information on community resources to, 88–89, 134, 136, 166, 170, 184, 187, 188, 194. *See also* Parents

Feedback: instructional presentation, 93; Monitoring Student Assertiveness and Coping Skills form, 162e; obtained on bullying of students, 162–163. *See also* Communication

Field trips, 111

Follow-ups: to crisis counseling, 156–157; to crisis intervention, 157; ethical practices for, 253; professional relationship-building by, 209; to responsive services provided, 66

Four-Way Test (International Rotarian Society), 247*e*–248*e* 

"Friendship Week" program: assignments for, 29*e*–30*e*; description of, 29

#### G

Galassi, J., 8 Geltner, J. A., 96 Gerler, E. R., 10 Gift giving: apples

Gift giving: apples used for, 214; building personal relationships by, 205–206

Glasser, W., 119

Goal setting: helping students to compromise on realistic, 182; for individual counseling, 74; Personal and Professional Goals worksheet, 261; for school counseling program, 49; self-assessment component of, 259

Good, T. L., 91 Gordon, T., 232 Greeting exchange, 204 Grey, L., 120, 211 Group activities, 76 Group counseling: Counselor's Checklist for Group Counseling, 82*e*; description of, 23, 78; Group Pass to the Counselor's Office form for, 79e; organizing, 82e; provided to relocated students, 170; selling, 78-79; for students with alcohol-related problems, 190; Teacher Survey for Group Counseling, 80; ten ground rules for participating, 82e

Group Counseling Evaluation worksheet, 57 Group guidance, 23

Group Pass to the Counselor's Office form, 79e

Guidance curriculum: affective education by integrating, 105-106; on bullying, 161-163; career development through, 117-118; character education, 109; crisis intervention, 152; culturally diverse students and, 138-140; definition of, 23-24; educational planning and placement of, 110–112; as everyone's responsibility, 106–108; helping students cope with death and dying, 193; lifetime of learning outcome through, 118–120; locating resources for, 107-108; presenting lessons and activities for, 108; on student homework, 109-110, 172; test results and improved instruction through, 112–117. See also Classroom guidance; School curriculum

Guidance in the Curriculum (ASCD),

104

Guidance program, 7 Guided imagery, 133

Gysbers, N., 14, 94

#### H

Haberstroh, S., 184 Hall, K. R., 160

Handicapped students. See Exceptional children

Hayslip, J. B., 14

Healthy lifestyle, 262-263

Hebert, B. B., 157

Helping relationships: Four-Way Test for ethical, 247*e*–248*e*; involuntary referrals and, 253; personal, 203-206; professional, 206-213; role of parents in, 254

Henderson, D., 74, 94

Henderson, P., 14

Hermann, M. A., 128

Home visits, 221

Homework: integrating counseling with curriculum through, 109-110; underachieving students and, 172

Horne, A. M., 161 Hosting staff parties, 204–205

IDEA (Individuals with Disabilities Education Act), 128 - 129

Immigrant students: English Language Learners (ELL), 134–135; language issues of, 134

In-service activities: Crisis In-Service Survey worksheet, 151; teacher education through, 119

Inaccessible counseling center, 53fig

Individual counseling: APGA position on benefits for young children, 73; description of, 22–23, 72-73; issues to consider for, 73; setting goals for, 74; structured interview during, 74–75e

Individual planning, 23

Information: appraising process of gathering, 24, 96–102; developing strategies for gathering student, 120; Information Request worksheet, 90; instructional presentations on needed, 89-94; relating professionally by sharing, 208-209

Informing parents, 254

Instructional presentations: behaviors related to effective, 91, 93; description of, 89, 91; evaluation of, 94; getting feedback on, 93; preparation for, 91; Teacher In-Service Survey, 92; ten ideas for leading successful, 93e

Integrating counseling: affective education through, 105–106; career development through, 117–118; character education and, 109; educational planning and placement for, 110–112; importance of, 103-104; lifetime of learning outcome through, 118-120; recognizing school-wide responsibility of, 106-108; student homework role in, 109-110, 172; test results and improved instruction for, 112-117

Intellectual development: attending workshops for, 268; professional readings for, 268; returning to school for, 267

International Alliance for Invitational Education, 47 International Rotarian Society, 247

Internet: facilitating appropriate use by students, 174–175; facilitating parent/student information through, 70. See also Technology; Web sites

Interpeter services, 135

Interviews: appraisals through, 101; "Me and My Family" student, 218–219e; questions to ask during, 75e; structure for, 74

Introductory activities, 34

Invisible behaviors, 205-206

Inviting School Success (Purkey and Novak), 106, 266

The Inviting School Treasury (Purkey and Stanley), Media crisis coverage, 144-145 Middle school counseling programs: accessible Involuntary referrals, 253 counseling center of, 54fig; counseling center for, 52fig; inaccessible counseling center of, 53fig; parent discussion groups of, 232; sample master schedule for, 40e Jacobsen, K. E., 161 Middle school students: Edinburgh Middle School Continuing Progress Award for, 112e; group activities interest by, 76; Middle School Counselor Monthly Report worksheet, 55; Middle School Kahn, W. J., 86 Drug and Alcohol Assessment questions for, 191e; Kennedy, A., 157 Middle School Parent Needs Assessment Knott, D., 157 worksheet, 45. See also Schools; Students Kohn, A., 109 Monitoring Student Assertiveness and Coping Skills Kress, V. E., 184 form, 162*e* Moore, C., 157 Morning welcomes, 203–204 Latchkey children, 167 Morotti, A. A., 161 Laux, J. M., 160 Moyer, M., 184 Learning disabilities: alcohol/drug abuse and higher Multicultural awareness: increasing your, 136; A incidence of, 187; cognitive interventions for, Multicultural Checklist worksheet, 137 129–130; general suggestions for counseling Muro, J., 7 children with, 127-128; IDEA and Section 504 Murphy, J., 76, 78 on, 128-129; token economy systems and, N 130-131, 132 Learning Objectives Summary worksheet, 98 National Association of Peer Program Professional Learning. See Student learning (NAPPP), 66-67Legal issues: counseling supervisor as resource on, National Board of Certified Counselors (NBCC), 69, 239-240; guidelines for technology use, 69-70; 150 professional associations as resource on, 241; National Peer Helpers Association (now NAPPP), school board as resource on, 240-241; school principal as resource on, 238-239. See also Ethical National School Boards Association, 109 issues National School Boards Foundation, 109 Lewis, J. A., 15 Nelson, J., 119 Listservs, 69 Nelson, K. W., 184 Loneliness, 168 A New Approach to Discipline: Logical Consequences Looking in Classrooms (Good and Brophy), (Dreikurs and Grey), 120 New students, 67-68, 169-170 Loss: counseling children experiencing, 192-193; Newman-Carlson, D., 161 divorce as, 163–167 No Child Left Behind, 109, 223 Lunch dates: with colleagues, 205; with students, North Carolina School Counselor Association, 33 Novak, J. M., 47, 106, 111, 159, 195, 266 Nurturing a Teacher Advisory Program (Cole), 68 M  $\mathbf{O}$ McAdams, C. R., 160 Obenshain, M., 157 McKay, G., 232 McLaughlin, L., 160 O'Brennan, L. M., 160 Management competencies, 250e-251e Observing: appraisals through, 99, 101; Student Marbach, C., 184 Observation Notes worksheet, 100 Mass telephone messages, 69 Office of English Language Acquisition (OELA), 134 Maultsby, M. C., 130 Organizing activities: Annual Planning Sheet, 50; "Me and My Family" student interviews, 218-219e designing a counseling center, 49, 51–53fig;

evaluating services as, 54–59, 60–62; group counseling, 82*e*; scheduling your time as, 53; setting priorities, identify goals, and selecting strategies, 49; types of, 47. *See also* Time management

Orienting activities, 67, 221 Osborn, C. J., 76

#### P

Paper trail control, 216
Parent conferences, 233

Parent conferences, 223-225

Parent counseling, 82, 83

Parent discussion groups, 230, 232

Parent education: on alcohol and substance abuse, 189; crisis intervention preparation, 153; discussion groups used for, 230, 232; on helping children use technology, 175; instructional presentations for, 89, 91–94; relocation counseling, 169–170

Parent Education Evaluation worksheet, 235
Parent education programs: commercial programs used for, 232; development of, 153; Parent Education Evaluation worksheet, 235; planning, 233–234

Parent Evaluation Form worksheet, 61 Parent support groups, 209–210 Parent Survey of the School's Testing Program worksheet, 116

Parents: assessing needs of, 221-222; collaboration with both teachers and, 201; consulting with exceptional children's, 133-134; crisis counseling follow-up with, 157; dial-at-home for daily contact with different, 214; divorce of, 163-167; effective use as volunteers, 229-230; ethical responsibilities to, 242-243; ethical standards for informing, 254; facilitating access to Internet information by, 70; following up with, 66; home visits with, 221; letters, communiqués, and memos sent to, 225-227e; offering outside counseling resources to, 202; orienting activities for, 67, 221; Parent Survey of the School's Testing Program, 116; providing information to, 88-89, 134, 136, 166, 170, 184, 187, 188, 194; school involvement by, 18; sending referral information to, 63; substance abuse or alcohol-related problems of, 187–188e; test results reports made to, 223; test results and role of, 115–117; tips on effective use of volunteer, 67; Volunteer Application Form given out to, 230, 231; worksite visits with, 222-223. See also Families

Parsons, R. D., 86 Party hosting, 204–205 Paterson, J., 76 Pedersen, P., 126 The Peer Facilitator Quarterly, 67 Peer helper programs: crisis intervention through, 153; organizing, 66–67 Peer tutors, 111 Personal caring: emotional well-being component of, 264-265; importance of, 260-262; physical well-being component of, 262-263; social well-being component of, 266-267 Personal and Professional Goals worksheet, 261 Personal relationship-building: being invisible when appropriate, 205-206; being visible, 202-203; celebrating events, 204; exchanging greetings, 204; hosting staff party, 204-205; inviting a colleague to lunch, 205; offering a morning welcome, 203-204; professional benefits of, 202 Perspectives in Peer Programs (NAPPP), 66-67 Pérusse, R., 84, 237 Pescara-Kovach, L., 160 Physical fitness/exercise, 262-263 Physical well-being: importance of maintaining your, 262; self-assessing your, 262–263

Physical well-being: importance of maintaining you 262; self-assessing your, 262–263
Plan of action for crisis counseling, 155–156
Planning activities: assessing the program, 42–47, 48; for crisis intervention, 144–146; guidance integration, 107; for individuals, 23; organizing the program, 47–59, 81–82e; parent education programs, 233–234; placement and educational, 110–112. See also School counseling programs Podcasts, 69
Policies. See School policies/procedures

Policies. See School policies/procedures
Popkin, M., 232
Positive discipline, 119–120, 211, 213
Positive reinforcement, 119
Positive self-statements, 129–130
Postcard for Student Transfers form, 170e
Poverty, 194
Presentations. See Instructional presentations

Primary Student Needs Assessment worksheet, 44
Principals. See School principals
Priority setting, 49
Probasco, B., 69
Professional accountability: competencies related to, 251e; strengthening your, 270
Professional associations, 241
Professional caring: counselor competence development component of, 268–270;

importance of, 267; intellectual development

component of, 267-268

Professional relationship-building: benefits of, 206; collaborating on student behavior management plan, 213*e*; facilitating support groups, 209–210; following up, 209; leading staff development, 210–211; promoting positive discipline, 119-120, 211, 213; seeking input, 206-208; sharing information, 208-209; Workshop Evaluation Form worksheet, 212 Professional School counseling (journal), 8, 67 Program Assessment Scale worksheet, 13 Progress letter, 226e Promotion activities: advertising the program through, 31–33, 215; promoting yourself, 33–34; school counseling brochure, 32e Psychodynamic counseling, 196 Psychological stress, crisis intervention and issue of, PTA/PTO meetings: after-school child care discussions during, 167; communication through

presentations at, 227-229; crisis intervention education during, 153; demonstrating test relaxation techniques at, 115; sending referral information to parents through, 63; Volunteer Application Form handed out at, 230, 231 Public Law 94-142, 127 Pupil personnel services, 7 Puppet show activity, 34 Purkey, W. W., 11, 47, 106, 111, 159, 195, 211, 266

R Range, L. M., 182 Rational Emotive Behavior Therapy (REBT), 196 Ratts, M. J., 15 Record keeping: coordinating your, 65; information requests and related, 88-89; sample case card for, 65e; Student services Record worksheet for, 123 Records: appraisals by reviewing, 101-102; gathering information by reviewing cumulative, 219-220 "Red Alert" student team, 112 Referrals: crisis counseling, 154-157; involuntary, 253; to outside agencies, 254-255; as school counselor service, 24; suggestions for receiving, 63; Teacher Referral Form worksheet, 64 Rehabilitation Act (1973), 128-129 Reiner, S. M., 84, 237 Relationship-building techniques: being with versus doing to as, 214-216; for personal relationships, 203–206; for professional relationships, 206-213; provided to children of divorce, 165;

provided to lonely and shy children, 168

Relationships: Four-Way Test for ethical, 247e-248e; personal, 203–206; professional, 206-213; role of parents in counseling, 254. See also Collaborative teacher-counselor relationship Relocation, 169–170. See also School transitions Resources: on child abuse case guidelines, 186; commercial parent education programs, 232; coordinating responsive services with community, 86, 189; legal considerations and, 238–241; locating guidance, 107-108; offering students and parents outside counseling, 202; providing families information on community, 88-89, 134, 136, 166, 170, 184, 187, 188, 194; seeking assistance from, 254-255 Respect, 208-209

Responsive services: appraisals, 24, 96–102, 105–106; characteristics of, 71–72; checking for duplication of, 122; communicating your role in, 24-25; consultation, 24, 86-96; coordination, 24; crisis intervention, 141–157; evaluating, 54-59, 60-62; gathering information on value of, 17, 20; glossary of responsive, 22-25; group counseling, 23; group guidance, 23; guidance curriculum, 23-24; individual counseling, 22-23, 72-76; individual planning, 23; principal's assessment of, 20; referrals, 24, 63, 64, 154-157, 253, 254-255; relating educational progress of students to, 201; technology to help provide, 174-175. See also Counseling; School counseling programs; Serious student concerns; Student concerns

Roberts, W. B., 161 Role playing, 133 Romano, D. M., 128 Rudolph, L., 74

#### S

safety, 155; crisis intervention and, 144; safety education, 153-154; suicidal students and, 182 - 183Sawyer, A. L., 160 Schedules: establishing a, 36, 38; using resources to create, 38, 40; sample middle school counseling program master, 40e; sample school counselor's, 38e; for school counseling services, 63, 65; Time-Balance Worksheets for, 35e, 37; worksheet for writing, 39 Schmidt, C. D., 160 Schmidt, J. J., 11, 29, 76, 86, 91, 94, 136, 159, 195, 214, 259, 270

Safety issues: assessing degree of risk for student's

Schneider, S., 84 School boards, 240–241 School bus accident, 141, 145 School Climate Survey worksheet, 48 School and Community Specialists worksheet, 125

School counseling programs: adv

School counseling programs: advertising your, 31–33, 215; annual plan for, 17; ASCA School Counselor Competencies for, 249e; comprehensive versus traditional, 11–12e, 14; coordinating, 59, 63–70; counselor's role in the, 10–11; description of, 9e; integrating school curriculum with, 103–120; selecting strategies for, 49; selecting terms and language to describe, 7–9; sharing ownership of, 20, 22; ten keys to implementing comprehensive, 28e–29e. See also ASCA National Model; Counseling centers; Planning activities; Responsive services

School counselor competencies: ACA on student-level, 15; advocating for all students, 15–16; ASCA's list of, 248, 249*e*–251*e*; continuous development of, 268–270; scheduling time for developing, 268–270; seeking input, 16–18; understanding limitations of your, 124

School Counselor Competencies (ASCA), 248, 249*e*–251*e*, 268

School counselor identity: advertising the program to create, 31–33, 215; promoting yourself to create, 33–34

School counselor roles: communicating service, 24–25; in counselor programs, 10–11; determining, 28–31; identifying the, 6

School counselors: balancing time efficiently, 35e-40e; caring for yourself, 255; cooperative relationships between teachers and, 104; counselor-teacher consulting relationship, 86–87fig; creating identity of the, 31–34; ethical practice guidelines for, 247-256; ethical responsibilities of, 242-247; as integral part of the school staff, 200–201; multiple functions of, 5–6; personal caring, 260-267; Personal and Professional Goals worksheet, 261; preparing for crisis intervention, 141–157; professional caring, 267-270; selecting terms and language to describe, 7–9; self-assessment by, 258–261; sharing program ownership, 20, 22; your philosophy and effectiveness as a, 83-85. See also Collaborative teacher-counselor relationship

School curriculum: character education, 109; educational planning and placement approach to,

110–112; integrating guidance curriculum with homework of, 109–110, 172; need for integrating guidance objectives with, 103–104; understanding guidance as part of, 106–108. *See also* Guidance curriculum

School phobia: description and causes of, 195–196; guidelines for counseling children with, 196–197

School policies/procedures: child abuse reporting, 185; crisis intervention, 141–157; cyberbullying and bullying, 161, 163; discipline, 119–120, 211, 213; Internet use by students, 174–175; solutions by cutting through red tape of, 216; substance-abusing families and, 188–189; on suicidal students, 184

School principals: decision making and winning support from, 16–18; as legal consideration resource, 238–239; school counseling services assessment by, 20; sharing program ownership with, 20; as ultimate school authority, 201

School staff: Crisis In-Service Survey worksheet, 150; crisis intervention preparation of, 150–152; demonstrating respect to, 208–209; development of, 210–211; relating personally with, 202–206; relating professionally with, 206–216; school counselors as integral part of the, 200–201; specialists included in, 122, 125. *See also* Teachers

School transitions, 67–68. *See also* Relocation School Web sites: communications through, 25; counseling program link on, 68

Schools: advocating positive discipline in your, 119–120, 211, 213; controlling paper trails created by, 216; counseling centers of elementary, 51fig–54fig; counseling programs of middle, 40e, 52fig–54fig; crisis intervention preparation by, 141–157; ethical responsibilities to, 244–245; giving students responsibility to care for buildings of, 119; principals as being ultimate authority in, 201. See also Middle school students

Secret gift giving, 205-206

Section 504 (Rehabilitation Act of 1973), 128–129 Self-assessment: ask for input from people you trust, 259; check out your plans for success, 259; creating self-questionnaire for, 258; setting goals and behaviors to improve, 259

Self-care: importance of, 255; personal caring component of, 260–267; professional caring component of, 267–270; self-assessment component of, 258–261

Self-concept development, 181

Self-Concept and School Achievement (Purkey), 106

Self-efficacy belief, 106

Self-injurious behavior (SIB), 183-184 Self-Protection Agreement form, 183e Self-statements, 129-130 Selling group counseling, 78–79 Serious student concerns: child abuse as, 184–186; child depression and suicide as, 178-183; chronic and terminal illness as, 186-187; loss as, 192-193; poverty as, 194; school phobia as, 195–197; self-injury as, 183–184; substance abuse as, 187-192; violence as, 194-195. See also Responsive services; Student concerns Setting program priorities, 49 Sheras, P., 160, 161 Shyness, 168 Situational consultation, 86-88 "Six Magic Steps," 87–88 Sklare, G. B., 76 Social diversity, 106

Social well-being, 266–267

Special events: communications related to, 222; planning, 266

Specialists: communication among all, 122; School and Community Specialists worksheet, 125

Staff. See School staff Stanley, P. H., 266

Strahan, D. B., 211

Stress: bullying and, 86, 160; chronic or terminal illness and, 186-187; crisis intervention and issues of, 145; divorce and resulting, 163-167; emotional well-being by handling, 264-265; learning to manage your own, 171; of loneliness and shyness, 168; sources of, 170-171; strategies for helping children with, 171

Strickland, C. A., 94

Student appraisals. See Appraising

Student assistance team, 111

Student concerns: bullying as, 86, 160-163; divorce as, 163-167; loneliness and shyness as, 168; relocation as, 169–170; sources of stress, 170-171; underachievement as, 171-174. See also Responsive services; Serious student concerns

Student Evaluation of a Middle School Counseling Program worksheet, 60

Student homework: integrating counseling with curriculum through, 109-110; underachieving students and, 172

Student learning: appraising to determine level of readiness for, 105-106; career development component of, 117-118; different levels of readiness for, 105; educational planning and placement approach to, 110-112; guidance

curriculum providing lifetime, 118-120; relating counseling services to progress of, 201; self-concept and self-efficacy impact on, 106; test results and improved instruction impact on, 112-117; underachievement and, 171-174 Student Observation Notes worksheet,

100

Student services, 7

Student Services Record worksheet, 123

Student services team, 8

Students: advocating for all, 15-16; appraising, 24, 96-102, 105-106; behavior management plan for, 213e; bullying of, 86, 160–163; different levels of learning readiness by, 105; discipline of, 119–120, 211, 213; ethical responsibilities to, 242; facilitating access to Internet information by, 70; following up with, 66; helping with school transitions by, 67-68; immigrant, 134-135; interviewing, 74–75e, 101, 218–219e; introducing yourself to the, 34; lunching with, 215; observation of, 99–101; offering outside counseling resources to, 202; orienting activities for parents and, 67, 221; providing information to, 88-89, 134, 136, 166, 170, 184, 187, 188, 194; safety education of, 153-154; self-concept and self-efficacy of, 106; strategies for getting information on, 120; suicidal, 179e-183e; underachieving, 171-174; understanding array of problems faced by, 105. See also Classroom behavior; Diverse students; Middle school students

Students with special needs: culturally diverse populations as, 136-140; English Language Learners (ELL) as, 134-135; exceptional children as, 127-134; general guidelines for working with, 122, 124; responsibility to intervene on behalf of, 121-122; Student services Record worksheet, 123; understanding social and cultural differences of, 106

Substance abuse: assessing your own, 263; children in homes with, 187–188; indicators of family drug or alcohol-related problems, 188e; intervention in case of, 188-191; Middle School Drug and Alcohol Assessment of, 191*e*; prevention of, 191-192

Sue, D., 136

Suicidal students: establishing a counseling relationship with, 181-183; motives and behaviors of, 179e-180e; questions to ask, 181e; Self-Protection Agreement form for, 183e; verbal cues by, 180-181. See also Childhood depression

Support: emotional well-being and role of, 265; facilitating parent and teacher, 209; winning principal's, 16-18 Support groups: parent, 209-210; teacher, 209 T Taking time alone, 265 "Teach to pass," 111 Teacher advisement program (TAP), 68, 107 Teacher counseling, 81, 83 Teacher Evaluation Form worksheet, 62 Teacher Form for Individual Counseling Evaluation worksheet, 58 Teacher In-Service Survey worksheet, 92 Teacher Needs Assessment worksheet, 46 Teacher Referral Form worksheet, 64 Teacher support groups, 209 Teacher Survey for Group Counseling worksheet, 80 Teachers: cooperative relationships between counselors and, 104; counselor-teacher consulting relationship, 86-87fig; demonstrating respect to, 208–209; ethical responsibilities to, 243–244; following up with, 66; guidance lessons provided by, 17; instructional presentations to, 89, 91–94; orienting activities for, 67; providing in-service education for, 119; seeking input from, 207-208; test results and role of, 113-114. See also Collaborative teacher-counselor relationship; School staff "Teachers Are Terrific" monthly drawings, 112 "Teaching the test," 113–114 Technology: coordinating programs through, 68-70; expanding responsive services through, 174-175; guidelines for ethical and legal use of, 69-70. See also Internet Telephone communication, 69 Terminal illness, 186–187 Test Buster Pep Rally (Bowman), 114 Test results: improved instruction and, 112–117; parent roles in, 115-117; reporting to parents on, 223; student attitudes and feelings impact on, 114-115; teacher roles in, 113-114 Testing: appraising by, 97, 99; Learning Objectives

Summary worksheet, 98; No Child Left Behind

Time management: establishing a schedule for, 36,

38; as organizing activity, 53; setting priorities for,

mandates on, 109, 223

Time controllers list, 269–270

Testing coordinators, 97

Thompson, C., 74

Superintendent crisis notification plan, 149e

35–36; time controllers for increasing your efficiency, 269–270; time-balance sheets, 35e, 37. See also Organizing activities
Time-Balance Worksheets, 35e, 37
Tindall, J. A., 67
Token economy systems: description of, 130–131;
Token Economy Agreement worksheet, 132
Toporek, R. L., 15
Translator services, 135
Turner, S. L., 67

Underachieving students, 171–174
United Way, 89
U.S. Chamber of Commerce, 89
U.S. Department of Education, 109, 128, 134

V

VanZandt, Z., 14
Varenhorst, B., 67
Violence: aggressive bullying form of, 161;
counseling students exposed to, 194–195. See also
Child abuse
Visible activities: celebrate events, 204; exchange
greetings, 204; hosting a party, 204–205;
morning welcomes, 203–204; relating personally
through, 202–205
Voluntary counseling issue, 252–253
Volunteer Application Form, 230, 231
Volunteers: effective use of parent, 229–230;
offering your services as, 33–34, 266; tips on
effective use of, 67

#### W

Wallerstein, J., 164 Wallerstein's six psychological tasks, 164-165 Web sites: Al-Anon and Alateen, 188; Alcoholics Anonymous, 188; ASCA (American School Counselor Association), 241; ASCA National Model, 49; Center for Public Education, 109; commercial parent education programs, 232; International Alliance for Invitational Education, 47; National Board of Certified Counselors (NBCC), 69; Office of English Language Acquisition (OELA), 134; school, 25, 68; on school discipline approaches, 119-120, 211; on teacher advisement programs (TAPs), 68. See also Internet Webinars, 69 Wellness, 262–263 West-Olatunji, C. A., 194 Whiston, S. C., 83




Worksheets: Annual Planning Sheet, 50; Assessing Your Cultural Encapsulation, 126; Classroom Guidance Evaluation Form, 95; Crisis In-Service Survey, 150; Cumulative Record Survey, 220; Ethical Decision-Making Checklist, 256; Facility Checklist for a School Counseling Center, 19; Group Counseling Evaluation, 57; Information Request, 90; Learning Objectives Summary, 98; Middle School Counselor Monthly Report, 55; Middle School Parent Needs Assessment, 45; A Multicultural Checklist, 137; Parent Education Evaluation, 235; Parent Evaluation Form, 61; Parent Survey of the School's Testing Program, 116; Personal and Professional Goals, 261; Primary Student Needs Assessment, 44; Program Assessment Scale, 13; Schedule Worksheet, 39; School Climate Survey, 48; School and

Community Specialists, 125; Student Evaluation of a Middle School Counseling Program, 60; Student Observation Notes, 100; Student Services Record, 123; Teacher Evaluation Form, 62; Teacher Form for Individual Counseling Evaluation, 58; Teacher In-Service Survey, 92; Teacher Needs Assessment, 46; Teacher Referral Form, 64; Teacher Survey for Group Counseling, 80; Time-Balance, 35e, 37; Token Economy Agreement, 132; Volunteer Application Form, 230, 231; Workshop Evaluation Form, 212 Workshop Evaluation Form worksheet, 212 Worksite parent visits, 222–223
World Trade Center attacks (2001), 143
Wrenn, C. G., 258

# **Y** Young, A., 163





 $\bigoplus$ 

## Contents

	About This Book	ix
	About the Author	xi
	Acknowledgments	xiii
	INTRODUCTION	1
1	WHAT, WHO, AND HOW OF YOUR SCHOOL	
	COUNSELING PROGRAM	5
	Describing the Program	7
	Choosing a Language	7
	Leading the Charge	10
	Focusing on a Comprehensive Program	11
	Adapting the ASCA National Model and Other Approaches	14
	Advocating for All Students	15
	Seeking Input	16
	Winning Support	16
	Sharing Ownership	20
	Defining What You Do: A Glossary of Responsive Services	22
	Identifying Responsive Services	22
	Communicating Your Role	24
	Chapter 1 Scenarios	
	1.1 Why Are Counselors in Schools?	5
	1.2 Role Identity	6



	Chapter I Worksheets	
	1.1 Program Assessment Scale	13
	1.2 Facility Checklist for a School Counseling Center	19
	Chapter 1 Exhibits	
	1.1 The School Counseling Program and the School Counselor	9
	1.2 Comparison of Traditional and Comprehensive Programs	12
	1.3 Advisory Committee Volunteers/Advisory Committee Form	21
2	DEVELOPING YOUR ROLE AND CREATING	
	AN IDENTITY	27
	Determining Who Does What	28
	Creating a Counselor Identity	31
	Advertising the Program	31
	Promoting Yourself	33
	Balancing Time	35
	Setting Priorities	35
	Establishing a Schedule	36
	Using Resources	38
	Chapter 2 Scenario	
	2.1 Is There a Problem?	27
	Chapter 2 Worksheets	
	2.1 Time-Balance Worksheet	37
	2.2 Schedule Worksheet	39
	Chapter 2 Exhibits	
	2.1 Ten Keys to Implementing a Comprehensive Program	28
	2.2 Friendship Week Assignments	29
	2.3 School Counseling Brochure	32
	2.4 Sample Time-Balance Sheet	35
	2.5 Sample Schedule	38
	2.6 Sample Master Schedule for a Middle School Counseling Program	40
3	SETTING SAIL AND STAYING AFLOAT	41
	Planning	42
	Assessing the Program	42

xvi



	Contents
Organizing the Program	47
Evaluating Services	54
Coordinating	59
Receiving Referrals	63
Scheduling Services	63
Keeping Records	65
Following Up	66
Organizing a Peer Helper Program	66
Using Volunteers	67
Orienting Students, Parents, and Teachers	67
Helping with School Transitions	67
Coordinating a Teacher Advisement Program	68
Using Technology	68
Chapter 3 Scenario	
3.1 You've Got It Good!	41
Chapter 3 Worksheets	
3.1 Primary Student Needs Assessment	44
3.2 Middle School Parent Needs Assessment	45
3.3 Teacher Needs Assessment	46
3.4 School Climate Survey	48
3.5 Annual Planning Sheet	50
3.6 Middle School Counselor Monthly Report	55
3.7 Group Counseling Evaluation	57
3.8 Teacher Form for Individual Counseling Evaluation	58
3.9 Student Evaluation of a Middle School Counseling Program	60
3.10 Parent Evaluation Form	61
3.11 Teacher Evaluation Form	62
3.12 Teacher Referral Form	64
Chapter 3 Exhibit	
3.1 Sample Case Card	65
Chapter 3 Figures	
3.1 Elementary School Counseling Center	51
3.2 Middle School Counseling Center	52
3.3 Inaccessible Counseling Center	53
3.4 Accessible Counseling Center	54

 $\bigoplus$ 

xvii



4	IDENTIFYING RESPONSIVE SERVICES	71
	Counseling	72
	Individual Counseling	72
	Brief Counseling	76
	Group Counseling	<i>78</i>
	Parent and Teacher Counseling	81
	Your Philosophy and Effectiveness as a Counselor	83
	Consulting	86
	Consulting About Situations	86
	Providing Information	88
	Delivering Instruction	89
	Delivering Classroom Guidance	94
	Appraising	96
	Testing	97
	Observing	99
	Interviewing	101
	Reviewing Records	101
	Chapter 4 Scenarios	
	4.1 School Anxiety	71
	4.2 Girls' Bathroom	86
	Chapter 4 Worksheets	
	4.1 Teacher Survey for Group Counseling	80
	4.2 Information Request	90
	4.3 Teacher In-Service Survey	92
	4.4 Sample Classroom Guidance Evaluation Form	95
	4.5 Learning Objectives Summary	98
	4.6 Student Observation Notes	100
	Chapter 4 Exhibits	
	4.1 Interviewing Children	75
	4.2 Seven Steps to Brief Counseling	77
	4.3 Group Pass to the Counselor's Office	<i>79</i>
	4.4 Counselor's Checklist for Group Counseling	82
	4.5 Ten Ground Rules for Participating in Group Counseling	82

xviii



		Contents
	4.6 Questions About Your Counseling Services	85
	4.7 Ten Ideas for Leading Successful Presentations	93
	Chapter 4 Figure	
	4.1 Counselor-Teacher Consulting Relationship	87
5	INTEGRATING A SCHOOL COUNSELING PROGRAM WITH THE CURRICULUM	103
	Affective Education: Integration and Infusion	105
	Guidance: Everyone's Responsibility	106
	Planning Guidance Integration	107
	Locating Resources	107
	Presenting Guidance Lessons and Activities	108
	Character Education	109
	Homework	109
	Educational Planning and Placement	110
	Test Results and Improved Instruction	112
	Teachers and Testing	113
	Students and Testing	114
	Parents and Testing	115
	Career Development	117
	A Lifetime of Learning Through Positive Behavior	118
	Chapter 5 Scenarios	
	5.1 Classroom Behavior	103
	5.2 Test Results	112
	Chapter 5 Worksheet	
	5.1 Parent Survey of the School's Testing Program	116
	Chapter 5 Exhibit	
	5.1 The Edinburgh Middle School Continuing Progress Award	112
5	REACHING OUT TO DIVERSE POPULATIONS	121
	General Guidelines	122
	Exceptional Children	127
	IDEA and Section 504	128

xix

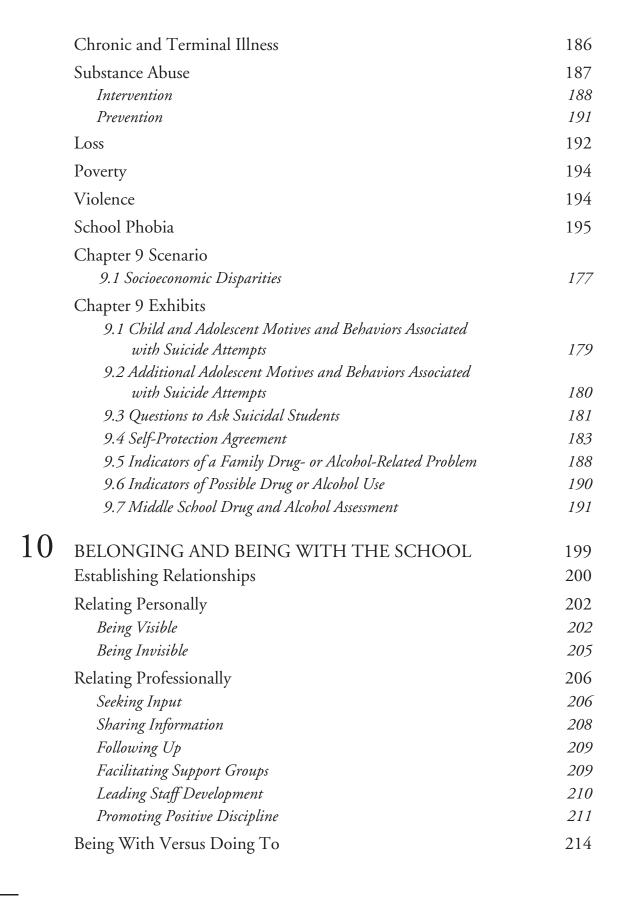


	Approaches with Exceptional Students	129
	Consulting with Parents of Exceptional Children	133
	English Language Learners (ELL)	134
	Culturally Diverse Populations	136
	Celebration of Cultures	138
	Guidance and Counseling Services	138
	Chapter 6 Scenarios	
	6.1 Struggling Student	121
	6.2 Differences	136
	Chapter 6 Worksheets	
	6.1 Student Services Record	123
	6.2 School and Community Specialists	125
	6.3 Assessing Your Cultural Encapsulation	126
	6.4 Token Economy Agreement	132
	6.5 A Multicultural Checklist	137
7	PREPARING FOR CRISIS INTERVENTION	141
	Definition and Description of a Crisis	143
	Characteristics of Crises	143
	Types of Crises	143
	A Crisis Team and Plan	144
	Factors to Consider	144
	The Crisis Team	146
	The Crisis Plan	147
	General Guidelines	147
	Specific Procedures	149
	Staff Development	150
	Preventive Activities and Programs	152
	Classroom Guidance	152
	Developmental Counseling	152
	Peer Helper Programs	153
	Parent Education Programs	153
	Safety Education	153
	Crisis Counseling	154
	Assessment	155

		Contents
	Plan of Action	155
	Follow-Up and Evaluation	156
	After Trauma or Tragedy	157
	Chapter 7 Scenario	
	7.1 Bus Accident	141
	Chapter 7 Worksheet	
	7.1 Crisis In-Service Survey	151
	Chapter 7 Exhibits	
	7.1 Checklist of Crisis Guidelines	148
	7.2 Communication with Superintendent's Office	149
8	SELECTING RESPONSIVE SERVICES TO ADDRESS	
	STUDENTS' CONCERNS	159
	Bullying	160
	Cyberbullying	163
	Divorce	163
	After-School Child Care	167
	Loneliness	168
	Relocation	169
	Stress	170
	Underachievement	171
	Technology	174
	Chapter 8 Scenario	
	8.1 Head Slapper	159
	Chapter 8 Exhibits	
	8.1 Monitoring Student Assertiveness and Coping Skills	162
	8.2 Sample Postcard for Student Transfers	170
	8.3 Sample Student Contract	173
9	RESPONDING TO CRITICAL CONCERNS	177
	Child Depression and Suicide	178
	Self-Injury	183
	Child Abuse	184

xxi



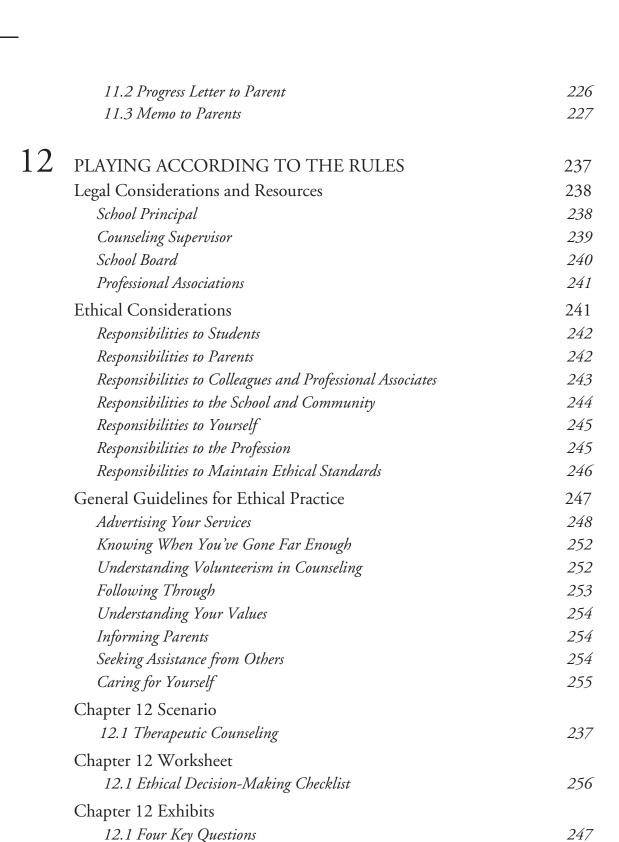


xxii



		<u>Conten</u>
	Chapter 10 Scenario	
	10.1 Ongoing Challenges	199
	Chapter 10 Worksheet	
	10.1 Workshop Evaluation Form	212
	Chapter 10 Exhibit	
	10.1 Behavior Management Plan	213
11	INVOLVING SIGNIFICANT OTHERS	217
	Knowledge of Family and Community	218
	Interview Students	218
	Review Cumulative Records	219
	Orient Parents	221
	Visit Homes	221
	Assess Parent Needs	221
	Communication and Information	222
	Special Events	222
	Worksite Visits	222
	Test Reports	223
	Parent Conferences	223
	Letters and Communiqués	225
	PTA and PTO Presentations	227
	Volunteers	229
	Parent Education Programs	230
	Discussion Groups	230
	Commercial Programs	232
	Program Planning	233
	Chapter 11 Scenario	
	11.1 Parental Involvement	217
	Chapter 11 Worksheets	
	11.1 Cumulative Record Survey	220
	11.2 Volunteer Application Form	231
	11.3 Parent Education Evaluation	235
	Chapter 11 Exhibits	
	11.1 My Family and Me	219
	·	

xxiii




xxiv



12.2 ASCA School Counselor Competencies

249

		Conten
13	HELPING YOURSELF TO HELP OTHERS	257
	Self-Assessment	258
	Personal Caring	260
	Physical Well-Being	262
	Emotional Well-Being	263
	Social Well-Being	266
	Professional Caring	267
	Intellectual Development	267
	Counselor Competence	268
	Conclusion	271
	Chapter 13 Scenario	
	13.1 Self-Health and Performance	257
	Chapter 13 Worksheet	
	13.1 Personal and Professional Goals	261
	Resources	273
	Bibliography	273
	Web Sites	278
	Index	281



 $\bigoplus$